Jul/Aug/Sep

Oct/Nov/Dec

Jan/Feb/Mar

Totals

1

0

0

1

2010-2011 GMT Reports for District (or Undistricted) District 9 SW

10

5

0 -5

-10 -15

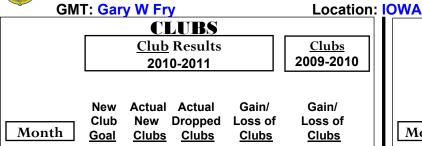
Jul/Aug/Sep

Current Year

0

0

0

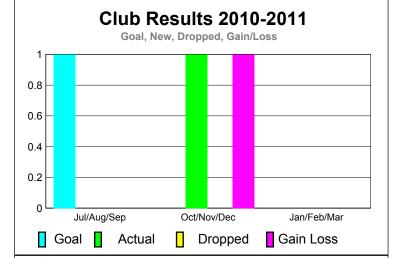


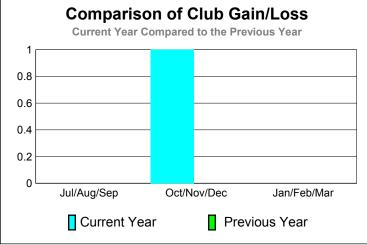
0

0

0

0





YTD Status Quo Clubs 2010-2011

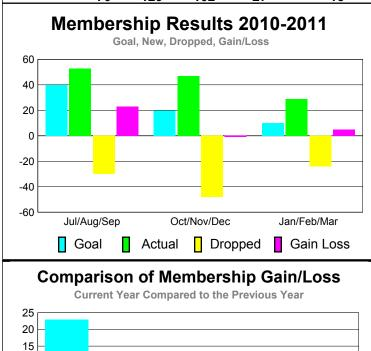
Status Quo Clubs Compared to Status Quo Members

6
4
2
0
-2
-4
-6

Jul/Aug/Sep Oct/Nov/Dec Jan/Feb/Mar

Status Quo Clubs Total Status Quo Members

GMT CA: 1 MEMBERSHIP **Membership** Results <u>Membership</u> 2010-2011 2009-2010 Actual Gain/ Net **Actual** Gain/ Memb New Dropped Loss of Loss of Month **Memb** Goal Memb Memb Memb Jul/Aug/Sep 40 -30 23 5 53 Oct/Nov/Dec 20 -15 47 -48 -1 Jan/Feb/Mar 10 29 -24 5 -6 Totals 129 -102 27 -16



Gender Comparison 2010-2011

Oct/Nov/Dec

Jan/Feb/Mar

Previous Year

